

NYSIF.COM Certificate of Insurance User Guide CERTIFICATE HOLDERS

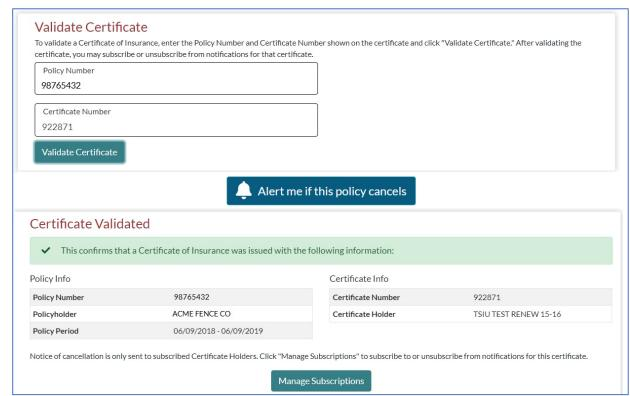
NYSIF is pleased to offer a subscription service for certificate holders. When a certificate holder validates a Certificate of Insurance, the certificate holder will have the option to subscribe to cancellation notifications, electronically or via mail, for that certificate. **Please note** that you must subscribe to a certificate to receive a notice of cancellation.

Validate a Certificate

Visit nysif.com, choose Employer, and choose Validate a Workers' Comp Certificate. Save this link as a bookmark for direct access: https://www.nysif.com/cert/certval.asp.

Enter the policy number and certificate number in the validation fields. Choose Validate Certificate.





If valid:

If the policy is not valid, a message will be returned stating:

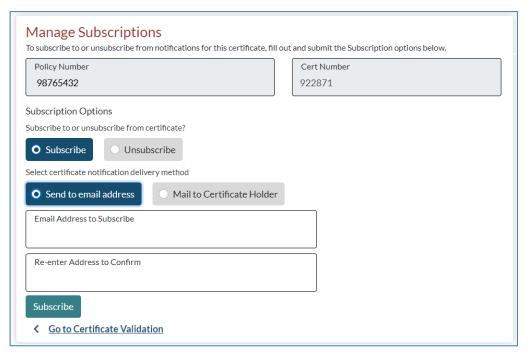
Invalid Certificate	
▲ No valid certificate found for Certificate 988765 Policy 98765432.	
Please recheck the information and try again.	
I suspect my certificate is fraudulent.	

Subscribe to a Certificate

Once you validate a certificate, choose the blue Alert button or the "Manage Subscriptions" button to subscribe to email or mail notifications regarding changes in the policy. **Please note: You must subscribe to receive notifications on newly created or renewed certificates.**

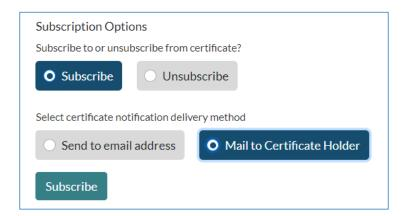
To subscribe to email notifications, enter your email address in the "Email to" field and re-enter it to confirm. Click Subscribe.

You will receive a confirmation message of your subscription, as well as an email confirmation to the email address entered.



Thank you for subscribing to electronic notifications for Certificates of Insurance from the New York State Insurance Fund. Please be sure to add certificate_notifications@nysif.com to your approved sender list in your email to avoid notifications going to your Spam folder.

Certificate holders can subscribe to mail notifications. Select the radio button next to Mail to Certificate Holder and click Subscribe. Mail notifications will be sent to the address listed on the certificate. No further action is required.



To unsubscribe, follow the validation steps, choose Manage Subscriptions and click "Unsubscribe." Please note that you cannot unsubscribe from Mail Subscriptions.